IDAHO WWAMI UPDATE IDAHO'S MEDICAL SCHOOL FOR 45 YEARS

SENATE EDUCATION COMMITTEE

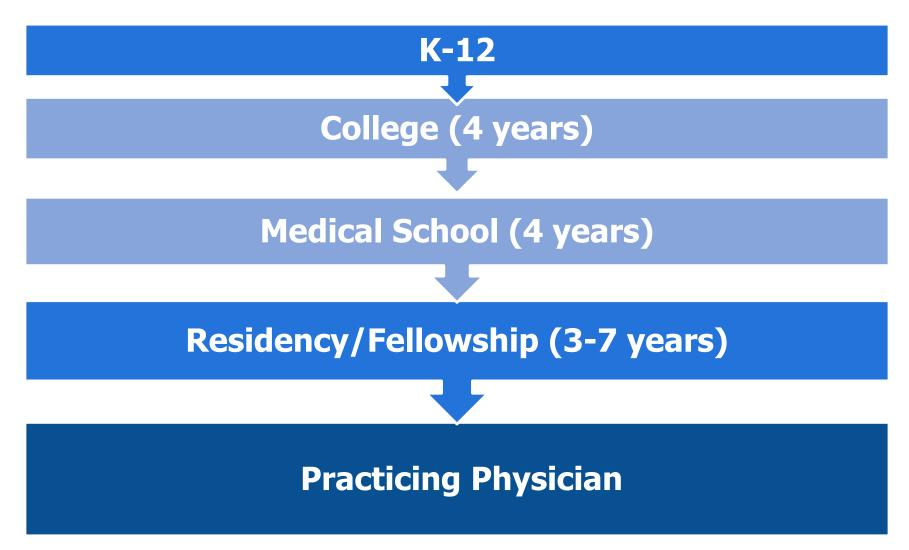


Mary Barinaga, MD





Physician Pipeline

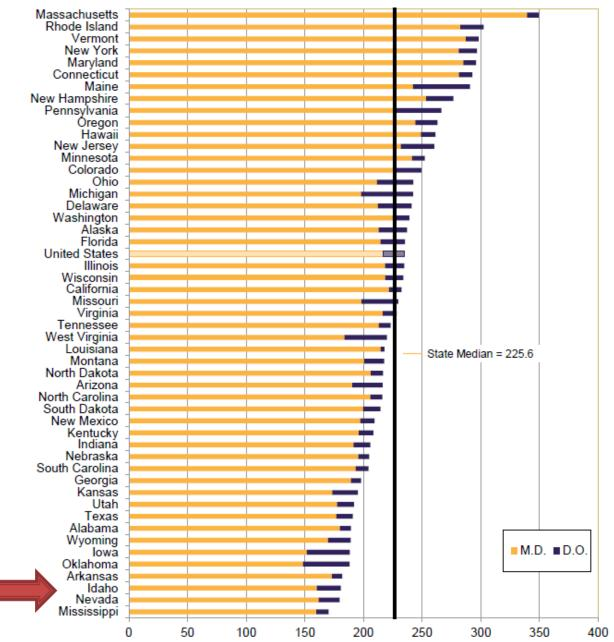


Idaho ranks #48 in US for practicing physicians per 100K population

Idaho has 180.7 practicing physicians per 100K population

US average is 225.6 practicing physicians per 100K population

27% of Idaho's practicing physicians are over age 60 years



Sources: July 1, 2014, population estimates are from the U.S. Census Bureau (Release date: December 2014). Physician data are

from the 2015 AMA Physician Masterfile (December 31, 2014).

Physicians whose school type was unavailable (n=14) are excluded.

Idaho State Board of Education Medical Education Subcommittee

Top 2 priorities in 2009 recommendations

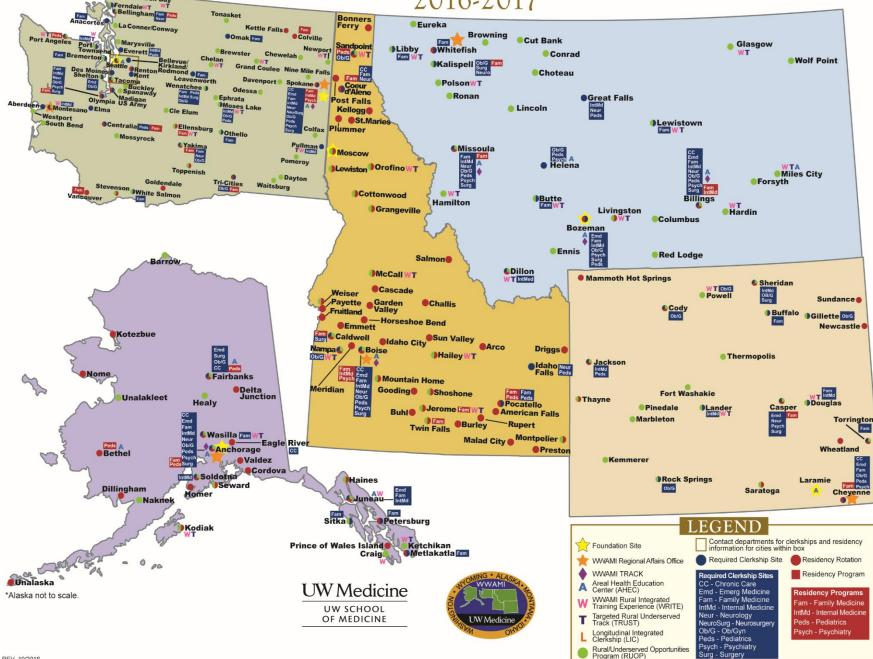
- Expand the development of residency programs (GME) in Idaho
- Increase WWAMI class size from 20 to 40 students per year



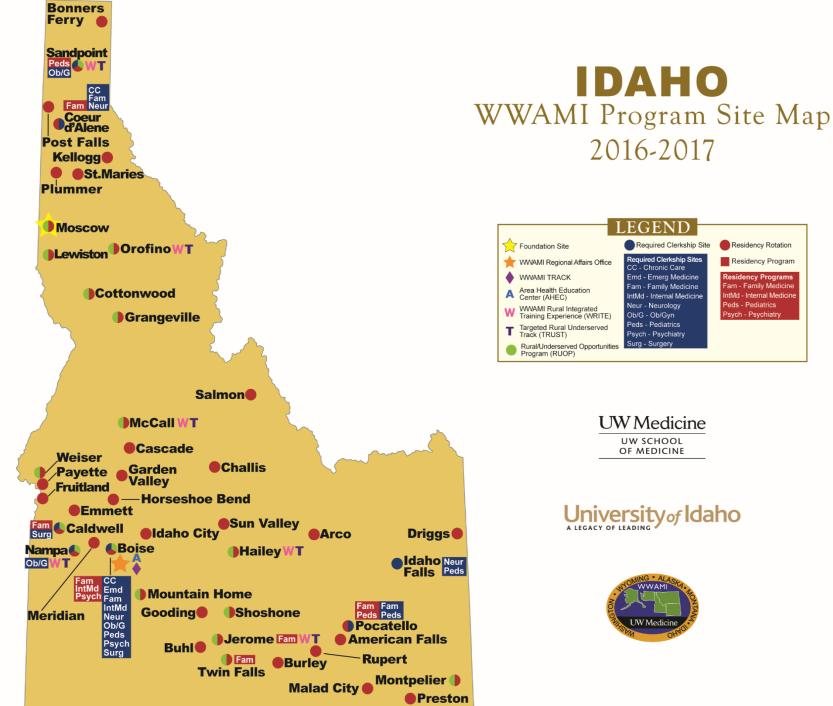




WWAMI Program Site Map 2016-2017



Lynden/Birch Bar



REV_10/2016

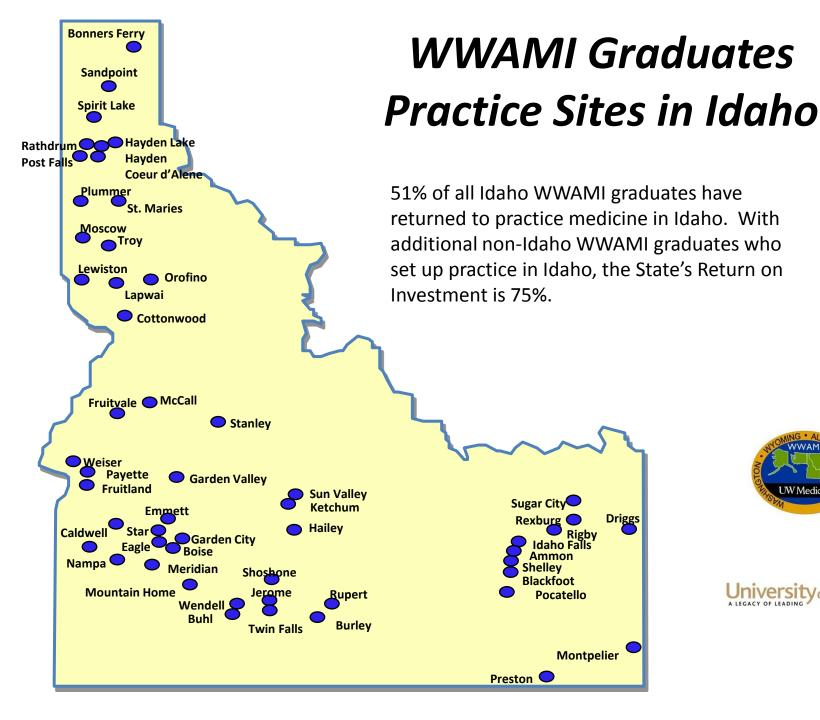
Quality and Impact of WWAMI

- #1 ranked medical school for primary care, family medicine, and rural medicine according to US News and World Report 2017 rankings
- 51% Retention Rate for Idaho graduates
- 75% Return on Investment for WWAMI graduates
- More than 2/3 of state appropriations spent in Idaho
- For each dollar invested in WWAMI, Idaho gets
 \$5.10 back into the state economy











University of Idaho

A LEGACY OF LEADING

UWSOM Curriculum

Scientific Foundations Phase	Clinical Foundations Phase	Career Explore & Focus Phase
Integrated blocks medical science	Required clerkships Integrated basic	Career exploration
in clinical context	science	Specialty-specific preparation
Clinical experience	Specific rotations	
longitudinal clerkship	in Seattle	Scholarship
UI/Palouse	Seattle, Idaho, and/or Region	Seattle, Idaho, and/or Region

Scientific Foundations Phase







Idaho WWAMI Community Preceptors



TRUST

Targeted Rural Underserved Track

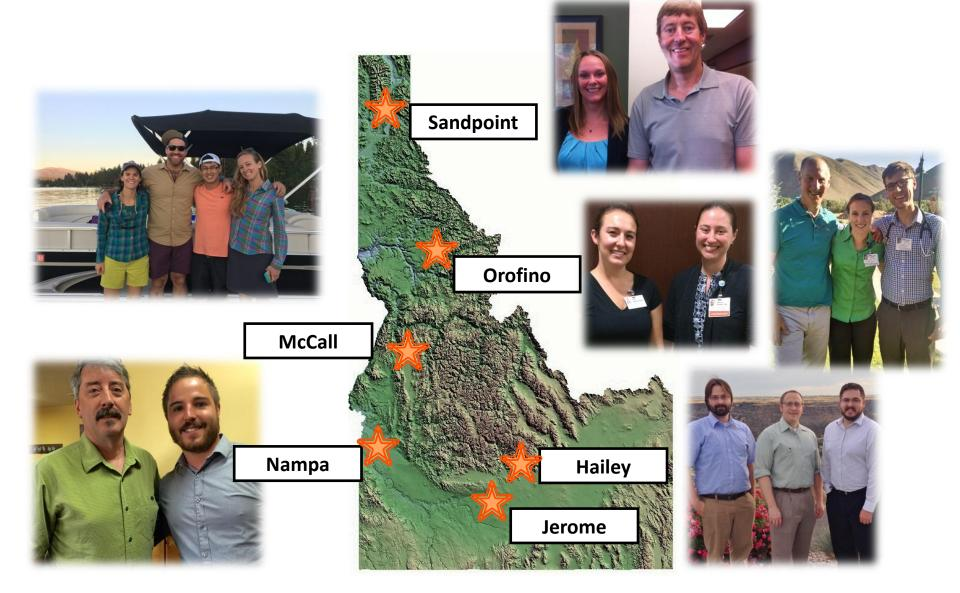
- Selects Idaho students with rural/underserved background, experiences and interest
- Matches one Idaho student with one rural/underserved community in Idaho
- Prepares students for residencies in primary care and rural/ underserved practice







Idaho TRUST Continuity Communities



Idaho's GME (residencies) in 2017

Family medicine:

- Boise (16 per year)
- Pocatello (7 per year)
- Coeur d' Alene (6 per year)

Internal Medicine

• Boise (9 per year)

Psychiatry

Boise (4 per year)





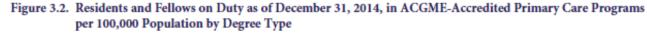


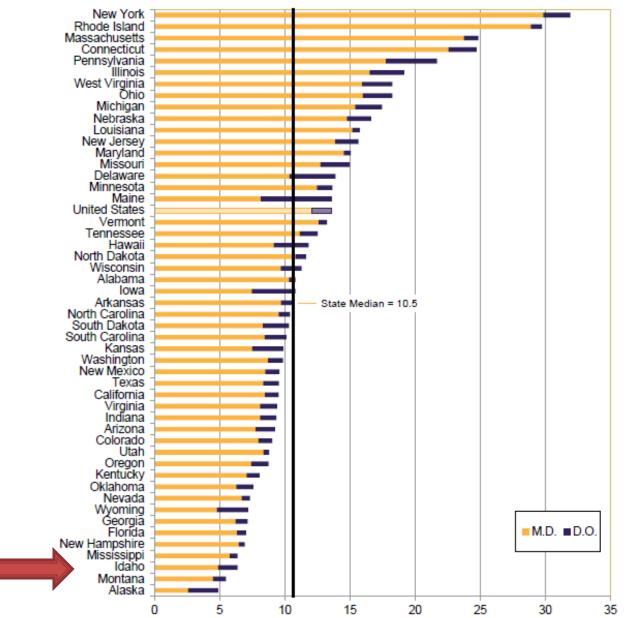
Idaho has 42 first year residency positions

Idaho ranks #47 in US for the total number of residency positions per 100K population

Idaho has 6.4 total residency positions per 100K

National average is 22.2 total residency positions per 100K





Sources: July 1, 2014, population estimates are from the U.S. Census Bureau (Release date: December 31, 2014). Resident physician data are from the 2014 AAMC/AMA National GME Census (data extracted in August 2015).

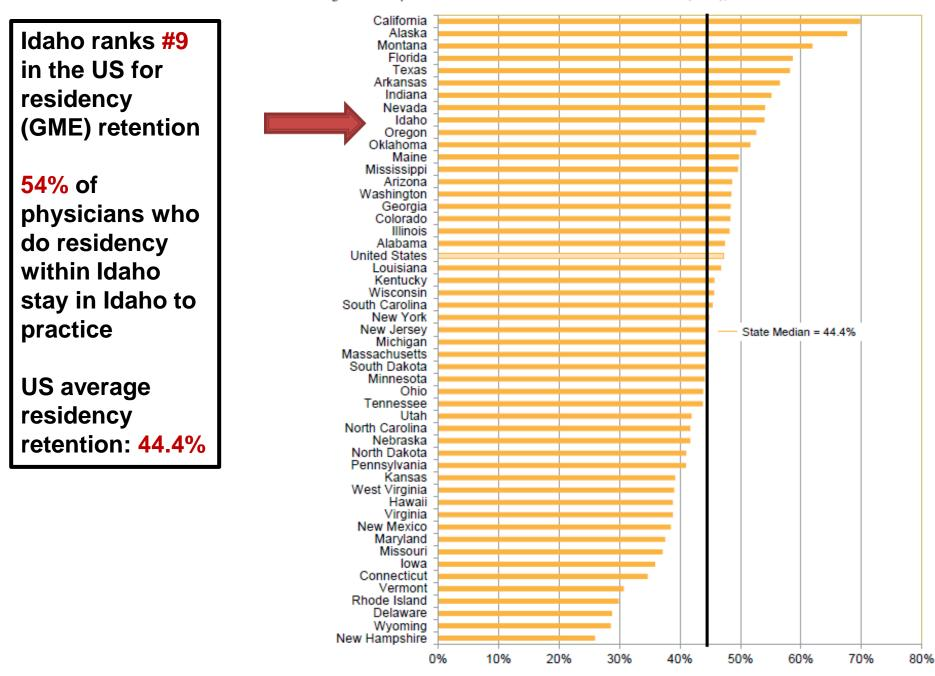
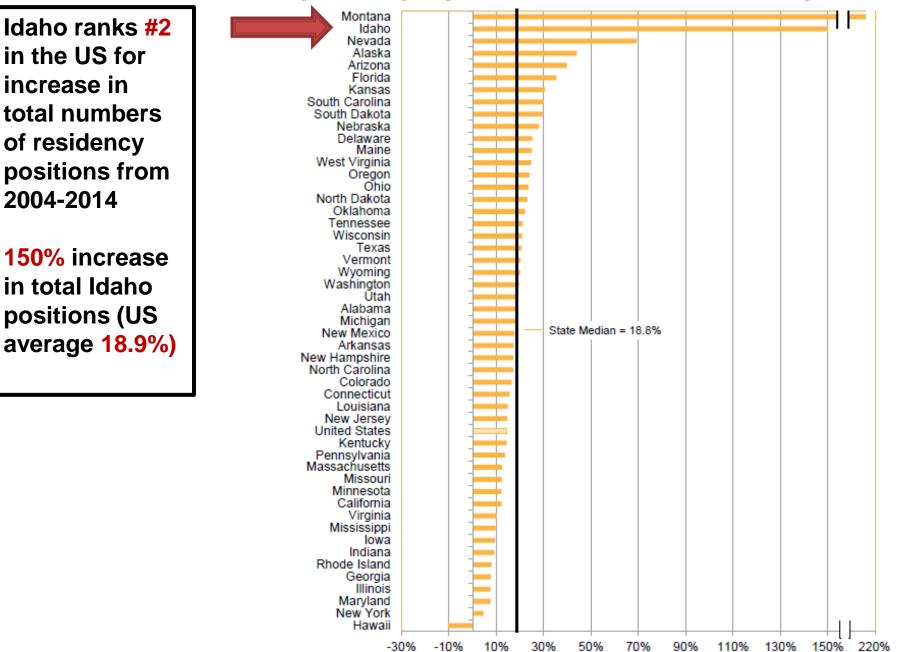


Figure 4.3. Physicians Retained from Graduate Medical Education (GME), 2014

Source: AMA Physician Masterfile (December 31, 2014).



Source: 2004 and 2014 AAMC/AMA National GME Census (data extracted in August 2015).

Idaho Residency (GME) Take Home Points

- Idaho has a physician workforce shortage
- Idaho has an aging physician workforce
- Idaho needs:
 - more residency positions
 - more types of residencies (general surgery, etc.)
- If you complete residency in Idaho, there is a high likelihood you will stay and practice in Idaho
- Residencies are a wise investment for Idaho







WWAMI: Idaho's Medical School in Action



THANK YOU! Questions?

Mary Barinaga, MD Assistant Dean for Regional Affairs <u>barinm@uw.edu</u> 208-364-4548





