Graduate Medical Education in Idaho:

A Ten Year Strategic Plan

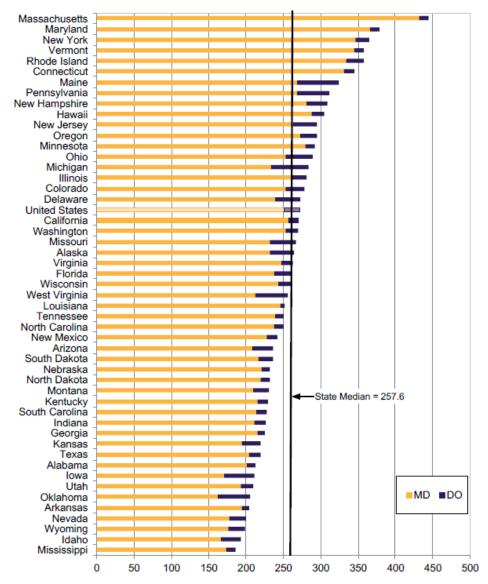
February 6, 2018

Ted Epperly, MD

State Board of Education | GME Coordinator
Idaho Medical Association
Medical Education Committee

Active Physicians per 100,000 Population

Figure 1.1. Active physicians per 100,000 population by degree type, 2016.

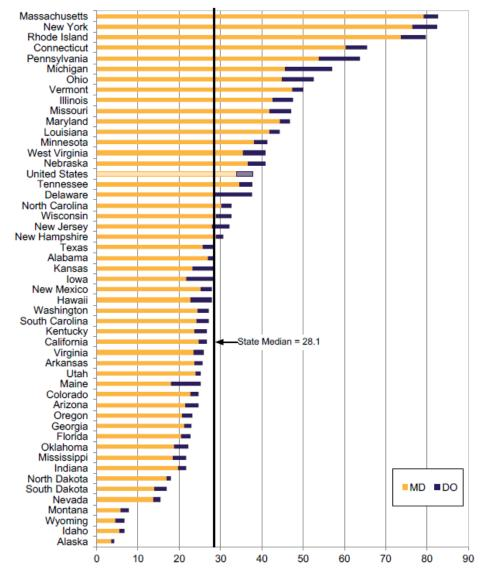


Sources: July 1, 2016, population estimates are from the U.S. Census Bureau (released December 2016). Physician data are from the 2017 AMA Physician Masterfile (December 31, 2016).

Note: Physicians whose school type was unavailable (n = 39) are excluded.

Residents and Fellows on duty as of December 31, 2016, in ACGME-accredited programs per 100,000 population

Figure 3.1. Residents and fellows on duty as of December 31, 2016, in ACGME-accredited programs per 100,000 population by degree type.

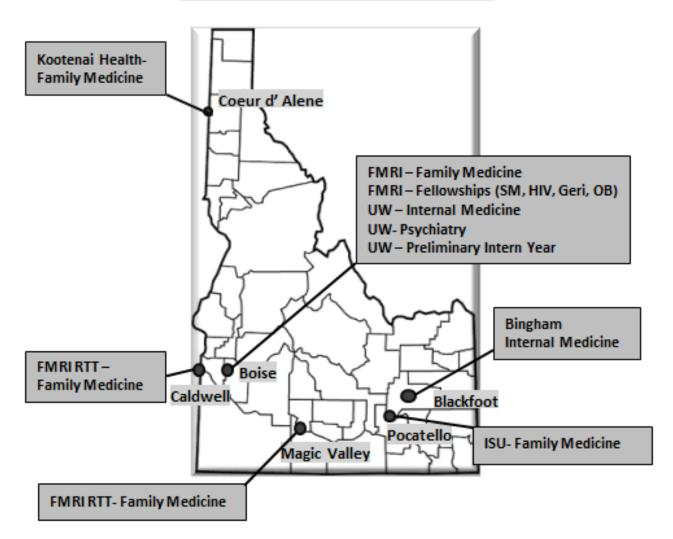


Sources: July 1, 2016, population estimates are from the U.S. Census Bureau (released December 31, 2016). Resident physician data are from the National GME Census in GME Track® as of August 2017.

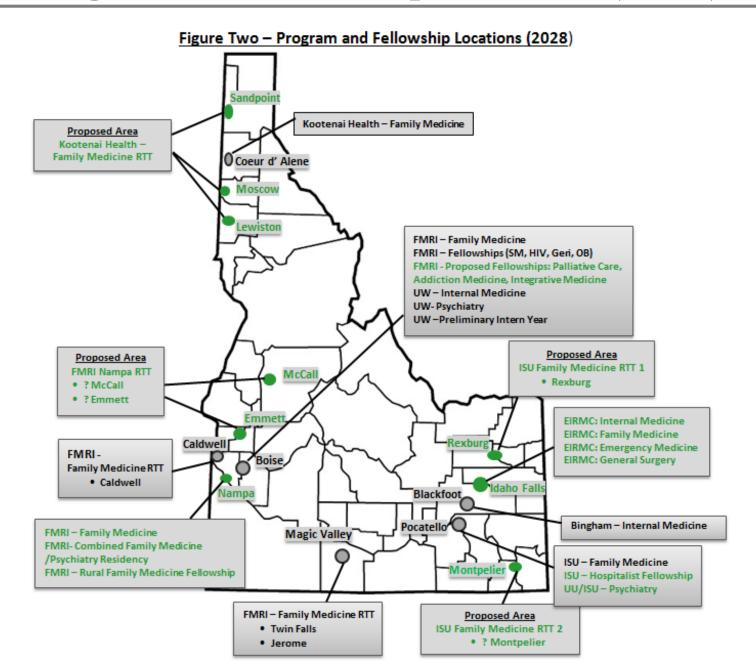
Programs Specialties and Locations in Idaho (2017)

Figure One – Programs Specialties and Locations in Idaho

Program and Fellowship Locations (2017)



Program and Fellowship Locations (2028)



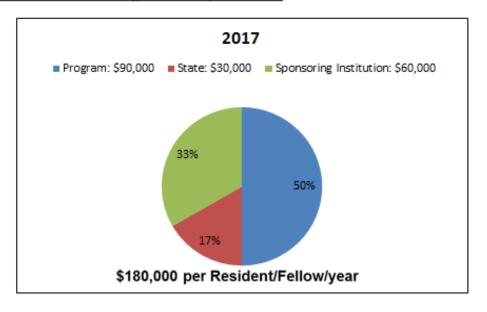
Current and New Program Growth

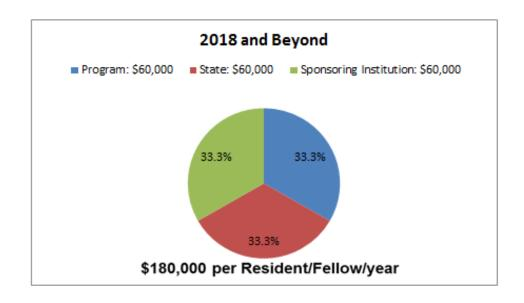
Table 11: Current and New Program Growth

Program Types	2017	2028
Family Medicine	 Five Programs FMRI-Boise (33) FMRI – RTT Caldwell (9) FMRI – RTT – Magic Valley (6) ISU – Pocatello (21) Kootenai – Coeur d' Alene (18) 	Twelve Programs FMRI Boise (42) FMRI RTT Caldwell (12) FMRI Magic Valley (12) FMRI Nampa (18) FMRI Nampa RTT (6) FMRI Nampa Combined Family Medicine and Psychiatry * (10) ISU Pocatello (27) ISU Pocatello – RTT #1 (Rexburg) (6) ISU Pocatello RTT #2 (Montpellier) (6) Kootenai Coeur d' Alene (21) Kootenai Coeur d'Alene – RTT (Sandpoint, Moscow or Lewiston) (6) EIRMC Idaho Falls (18)
Internal Medicine	Two Programs • UW- Boise (25) • RVU – Bingham – Blackfoot (11)	 Three Programs UW- Boise (36 Residents & 3 Chief Residents = 39) RVU - Bingham - Blackfoot (15) EIRMC - Idaho Falls (30)
Psychiatry	One Program • UW – Boise –Psychiatry (7)	Three Programs • UW – Boise– Psychiatry (24) • ISU/UU – Pocatello (12) • FMRI Nampa – Combined Family Medicine/Psychiatry * (10 noted above)
Preliminary Year Internship	One Program • UW- Boise (4)	One Program • UW – Boise (4)
Emergency Medicine	(0)	One Program • EIRMC – Idaho Falls (24)
General Surgery	(0)	One Program • EIRMC – Idaho Falls (15)
Fellowships	 Sports Medicine (1) HIV/Viral Hepatology (1) Obstetrics (1) Geriatrics (1) 	 Sports Medicine (1) HIV/Viral Hepatology (2) Obstetrics (1) Geriatrics (1) Palliative Care (1) Addiction Medicine (1) Integrative Medicine (1) Rural Family Medicine (1) Hospitalist Medicine (1)
<u>Total</u>	Nine Programs (134) Four Fellowships (4)	Twenty One Programs * (347) Ten Fellowships (10) * (The Nampa combined family medicine/psychiatry residency will produce Board certified physicians in both family medicine and psychiatry)

Resident Funding Per Year by Institution

Figure Three - Resident Funding Per Year by Institution

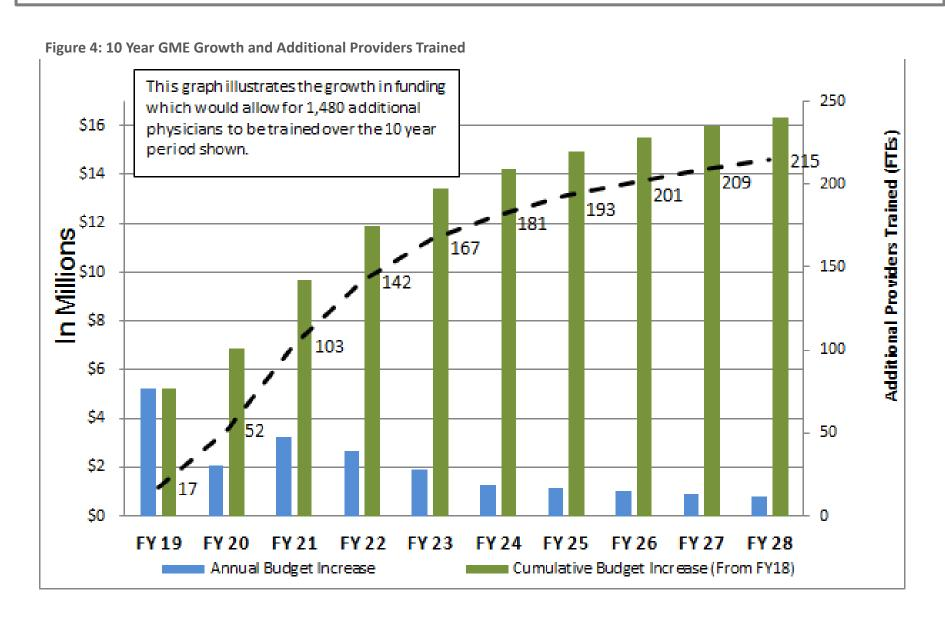




Idaho Currently Contributes:

\$30,000	GME Resident/Year (Now)
\$37,000	WWAMI Student/Year
\$44,000	UU Student/Year
\$45,000	Vet Student/Year
\$50,000	Dental Student/Year
	GME Resident/Year (New)

10 Year GME Growth and Additional Providers Trained



Ten Year Growth in Graduate Medical Education Programs, Residents and Fellows, and Cost to Idaho's Legislature

Table 23:
Ten Year Growth in Graduate Medical Education (GME) Programs, Residents and Fellows, and Cost to Idaho's Legislature

	2017	2028	% Increase
GME Residency Programs	9	21*	233%
GME Fellowship Programs	4	9	225%
Residents and Fellows Training in Idaho/year	141	356	252%
Number of Graduates Each Year from Idaho's GME Programs	52	124	237%
GME Residents per 100,000 Citizens in Idaho	6.7 (National Average is 28.1)	17.7 (Assuming Idaho's Populations grows to 2 Million People by 2028)	276%
State Support of GME and Additional Healthcare Programs in Idaho	\$5,138,700/year	\$16,349,000/year	318%

^{*} The Nampa combined Family Medicine/Psychiatry program is being counted as both a family medicine and psychiatry program as it is producing physicians that will be Board Certified in Family Medicine and Psychiatry.

The state's investment in additional healthcare providers is matched 2-to1 by the programs and sponsors. Each physician will generate \$1.3M per year in economic impact—total impact to Idaho will be \$1.3 Billion and 10,000 new jobs—and quality healthcare for citizens throughout Idaho.

The Ten Year GME Plan provides a once in a generation opportunity that will serve multiple generations of people!