



The Program Pays for....

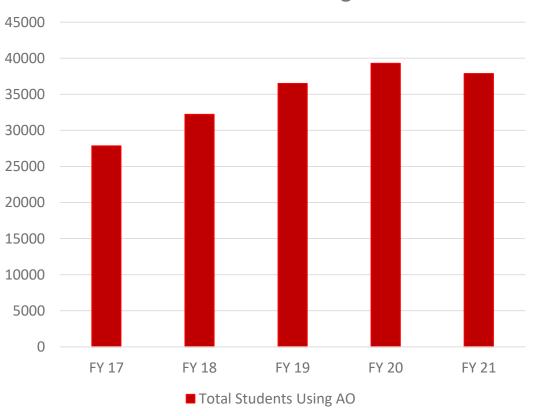


Overload Courses Dual Credit (Academic and CTE) Exams (CTE, CLEP, AP, and IB) Workforce Training Early Graduation Scholarship

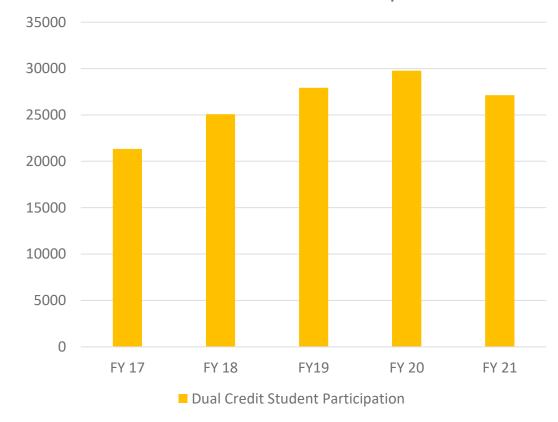
Total Student Participation Year to Year







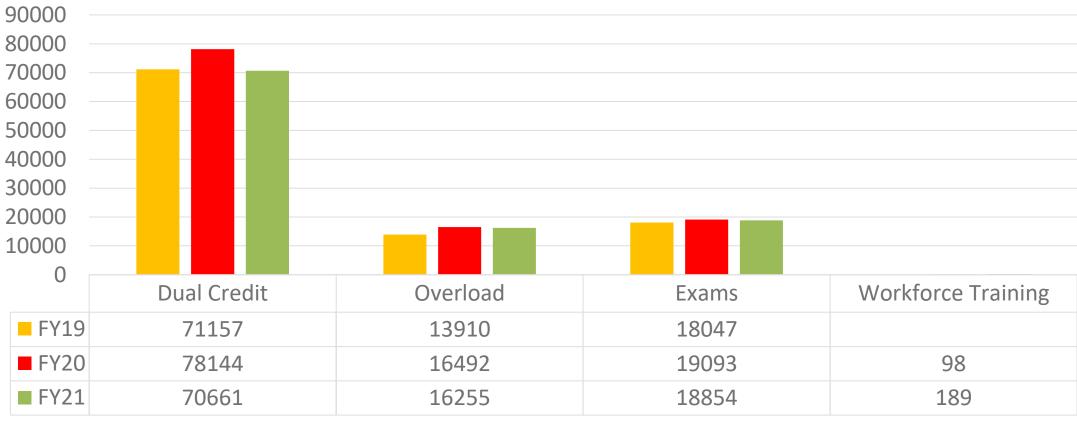
Dual Credit Student Participation



Funding Request Changes





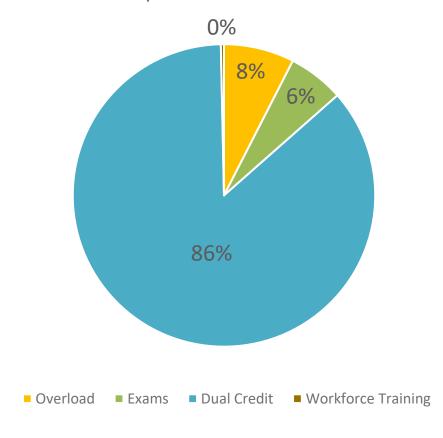


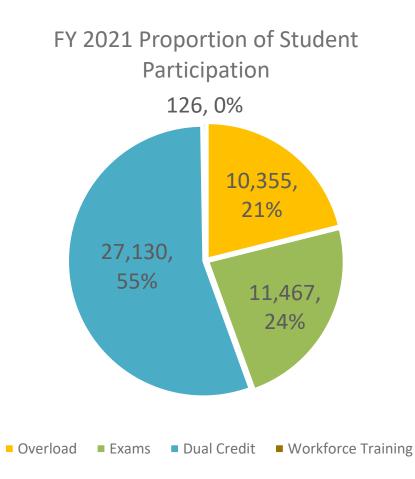
FY19 ■ FY20 ■ FY21

Participation in the Program



FY 2021 Proportion of Reimbursements

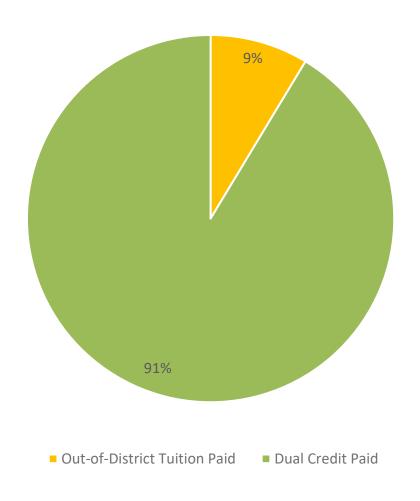




Dual Credit Costs

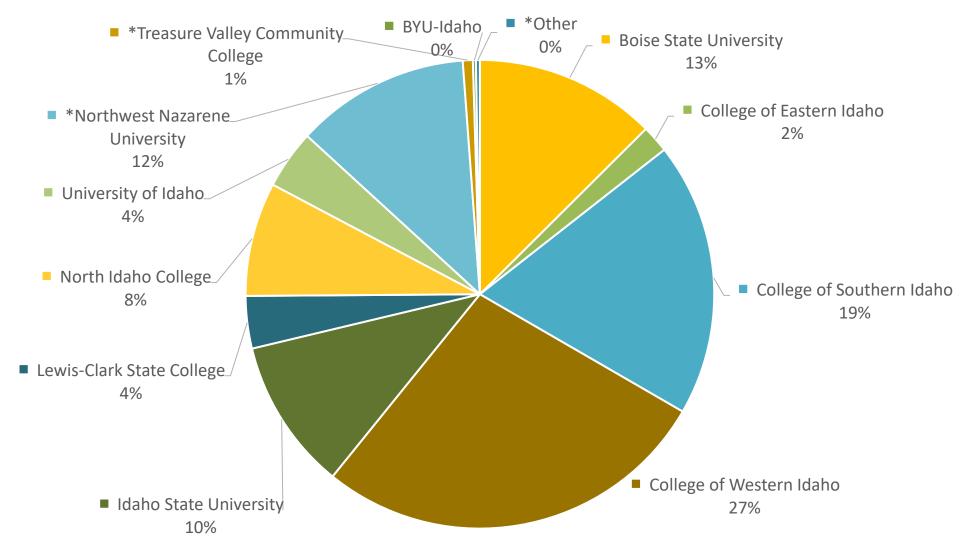


Dual Credit Costs



FY21 Dual Credit by College

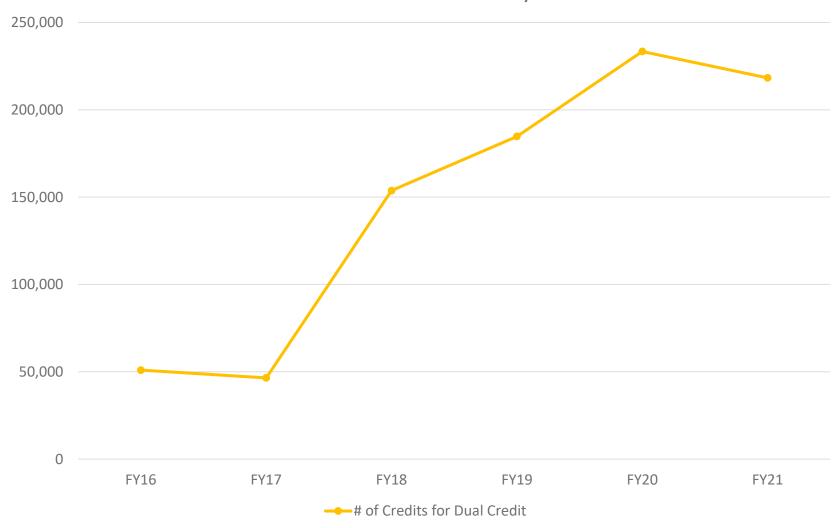




Dual Credit Trends



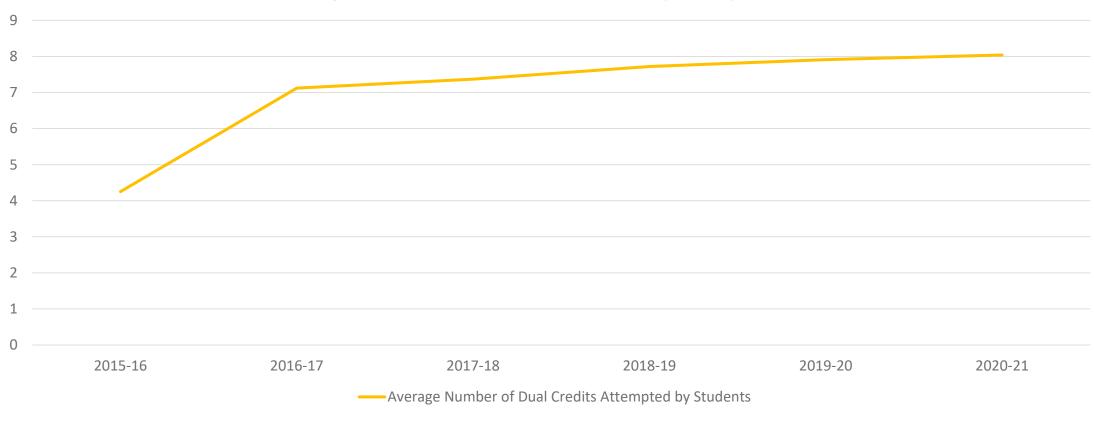




Average Number of Dual Credits per Student



Average Number of Dual Credits Attempted by Students



FY 21 Demographics



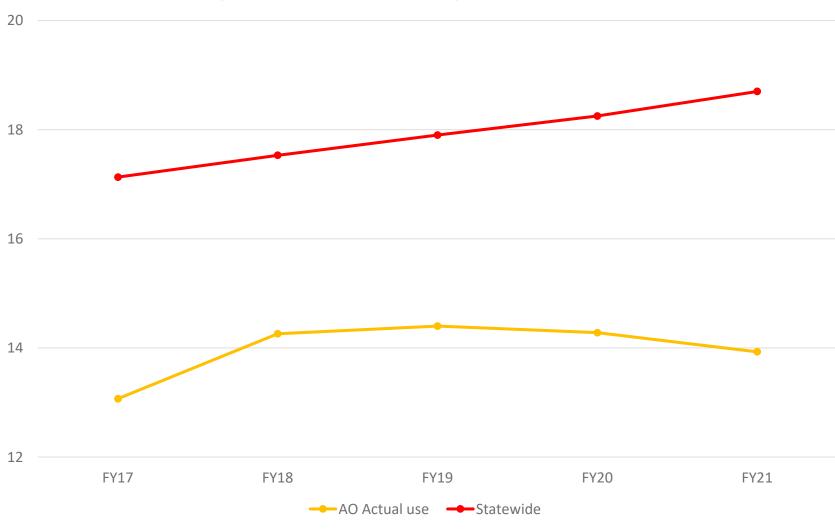
	Number of Students	Percent Participating in Advanced Opportunities	Statewide Comparable Percent
American Indian	243	.64%	1.10%
Asian	708	1.87%	1.17%
Black or African American	300	.79%	1.14%
Hispanic	5,276	13.93%	18.70%
Native Hawaiian or Pacific Islander	104	.27%	.30%
White	30,255	79.87%	74.64%
Multiple	994	2.62%	2.95%

Total number of students using A.O.: 37,880

Comparing Hispanic Student Data







FY 21 Gender

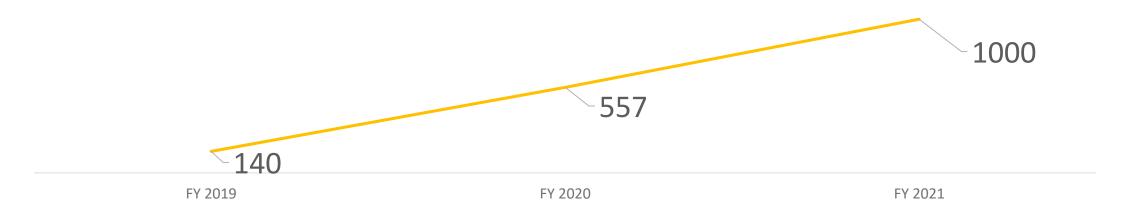


	Number of Students	Percent Participating in Advanced Opportunities	Statewide Comparable Percent
Female	21,592	57.00%	48.78%
Male	16,266	42.94%	51.22%

Number of Student Utilizing All Funds by Year



—Number Of Students Who Have Utilized All AO Funds In Given Year



A.O. Money Utilized	Number of Student
\$4,125	1,758
>\$3,500	2,088
> \$3,000	2,564
>\$2,500	4,743
>\$2,000	9,594

FY 21 Early Graduation Scholarship



Students Awarded Scholarship

73

\$109,297 Total



Dr. Eric Studebaker | Director of Student Engagement & Safety Coordination

Idaho State Department of Education 650 W State Street, Boise, ID 83702 208 332 6961 estudebaker@sde.idaho.gov www.sde.idaho.gov

