# Bridge Conditions on Local Road Network

LHTAC Presentation to
Idaho Senate Transportation Committee

Laila Kral, P.E.
LHTAC Administrator



## Intact2 Who We Are







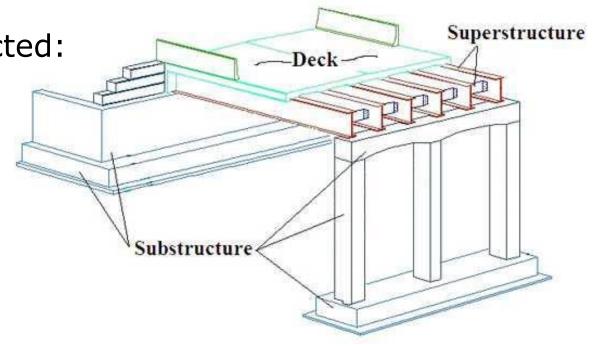


## Bridge Defined As...

Span greater than 20'

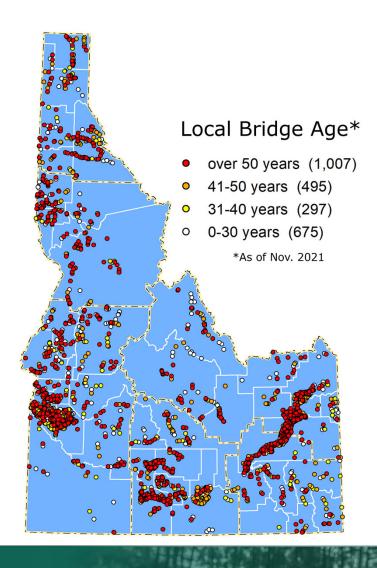
Three components inspected:

- Deck
- Superstructure
- Substructure



### Bridges on Local Roadway Network

Network	>20'	Small Structure 10' to 20'
Local System	2,474	1,928
State System (not on map)	1,340	491





#### **Bridge Inspection**

Each bridge inspected every 2 years (typically)

- ITD obligates \$1.9 million from Federal local bridge funds for inspection
- ITD uses state HDA funds (user fees) to match local 7.34% requirement (up to \$175,000) per IC 63-2412



## **Bridge Conditions**

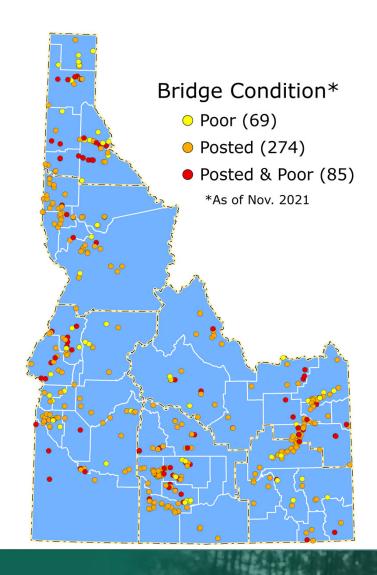
- Deck, superstructure, and substructure each get graded
- Bridge overall condition defaults to lowest-graded section
- Condition informs posting bridge for load weight limits

<del>o</del> 9	Excellent Condition
9 8 7	Very Good
7	Good
Fair 9	Satisfactory
也 5	Fair
4	Poor
_ 3	Serious Condition
Poor 5	Critical Condition
1	Imminent Failure
0	Failed

#### **Current Conditions**

14.5% posted or closed

3% in poor condition



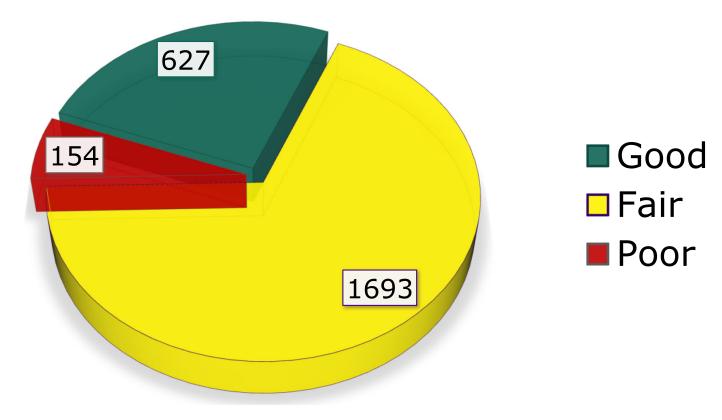
## Current Bridge Federal Funding

Program	FY21 Total
Inspection	\$1.9 M
Local Bridge	\$5.0 M
Off-System Bridge	\$2.0 M

1-2 Bridges per year

Not increased in 10 years

#### **BRIDGE CONDITION**



#### Local Bridge Needs

Condition*	# of Bridges*	Est. Cost to Repair or Replace†
Poor	69	\$129M
Posted	274	\$348M
Posted & Poor	85	\$125M
TOTAL	428	\$600M

\*As of November 2021 †Est. 2021 dollars



#### LHTAC Innovations

- Bridge Bundling
- Innovative Construction Techniques
- Effective Maintenance

Modern Design

# Questions?

Lkral@LHTAC.org LHTAC.org (208) 344-0565



#### Bridge Treatment Life Cycle

